

AUGUST 5-6, 2020 Briefings

# When Lightning Strikes Thrice: Breaking Thunderbolt 3 Security

Björn Ruytenberg Eindhoven University of Technology

@0Xiphorus • bjornweb.nl

**#BHUSA @BLACKHATEVENTS** 



# Who Am I

**Björn Ruytenberg** @0Xiphorus

Vulnerability researcher

Main interests: hardware and firmware security, sandboxing, input validation More about me: <u>https://bjornweb.nl</u>

MSc student in Computer Science @ TUE

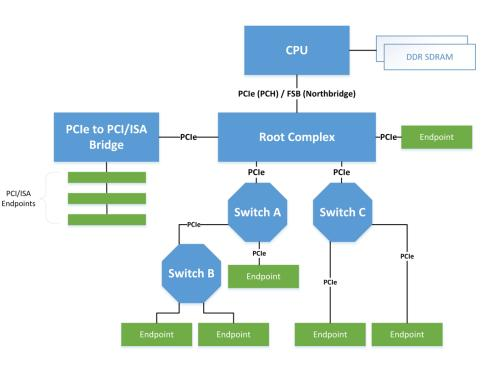
This work part of master's thesis





# **PCI Express Basics – Quick Review**

- A standardized interconnect for attaching hardware devices in a computer system
- Designed as CPU-architecture agnostic, internal I/O interconnect for low-latency, high-bandwidth
- Intended to overcome limitations of PCI, most notably:
  - Scalability: per-device configurable bandwidth, flexible link width
  - Networking: moves from bus to packet switching; allows for more flexible topology, QoS / congestion control
- Network topology: root complex, switch, endpoints, PCIe to legacy bridge (e.g. ISA/PCI/PCI-X)
- Direct Memory Access (DMA) primary CPUperipheral mode of transport





# **Thunderbolt: A PCIe-based Interconnect**

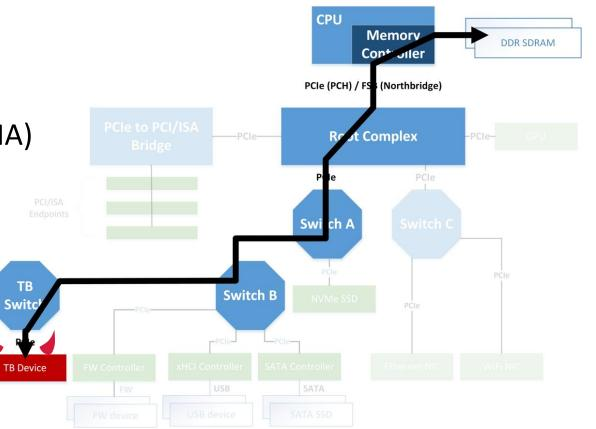
- High-performance, proprietary I/O protocol developed by Intel and Apple
- PCIe-based, Direct Memory Access (DMA)-enabled I/O
- Use cases
  - External graphics, docking stations, 5K monitors, high-speed external storage, peer-to-peer networking
- Thunderbolt 1 (2011) and 2 (2013) mostly exclusive to Macs
  - Mini-DisplayPort form factor multiplexes TB, native DP
- Thunderbolt 3 (2015) first version to be widely adopted
  - USB-C form factor multiplexes TB, native DP and/or USB-C





### **DMA** attacks

- Thunderbolt 1: no protection against physical attacks
- Plug in malicious device
   → Unrestricted R/W memory access (DMA)
- Access data from encrypted drives
- Persistent access possible, by e.g. installing rootkit





## **DMA attacks (selected)**

### • Owned by an iPod [Dornseif 2004]

- First research to demonstrate practical DMA attack
- Malicious FW device presents Serial Bus Protocol 2 (SPB-2) endpoint, which triggers host controller to allocate DMA channel for fast bulk data transfers
- Several authors release exploitation tools [Boileau 2006] [Plegdon 2007]
- Improved upon for memory forensics [Witherden 2010]
- "Improved upon" in law enforcement spyware such as FinFireWire [Gamma 2011]
- Subverting Windows 7 x64 kernel with DMA attacks [Aumaitre 2009]
  - First PCI-based attack through custom PCI device with DMA engine
- Inception [Maartmann-Moe 2014]
  - Improves upon Witherden's libforensic1394 by presenting virtual SBP-2 interface through ExpressCard, FW device + TB-to-FW adapter

### • PCILeech [Frisk 2016]

- Native PCIe attack
- DMA attack using FPGA with PCIe PHY (full size, ExpressCard, miniPCIe, M.2-NVMe), optionally tunneled through Thunderbolt enclosure
- Improved later with various functionality: e.g. dumping FDE keys, dumping UEFI memory regions, patching Windows lock screen process

### • Thunderclap [Markettos et al. 2019]

- Replaces PCIe endpoint in TB device with malicious one, then performs DMA attack
- Does not break Security Levels access control, but relies on tricking user into authorizing malicious device



- Brief physical access to victim system, aka "evil maid attack"
- Example real-world scenarios:
  - Laptop locked or set to sleep; left unattended in hotel room, while victim is out for dinner
  - Desktop systems locked or set to sleep; left unattended outside office hours
  - Cleaning crew has unfettered access





### Industry measures against opportunistic physical access

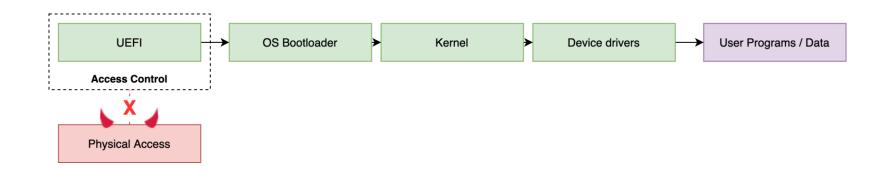
- 1. BIOS access control
- 2. Secure Boot
- 3. Boot Guard
- 4. Full Disk Encryption

...



- 1. BIOS access control
  - Prevents unauthorized modification of system settings
  - E.g. require password on entering BIOS

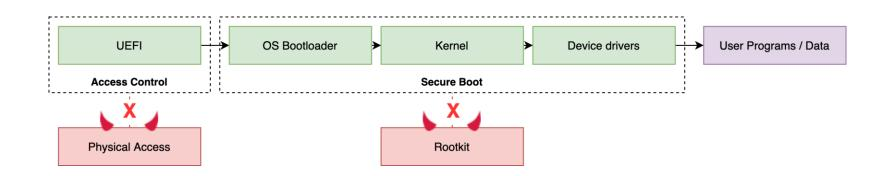






- 1. BIOS access control
- 2. Secure Boot
  - Protects against malicious, unsigned code early in boot process
  - Cryptographically verify boot chain: OS bootloader, kernel, drivers

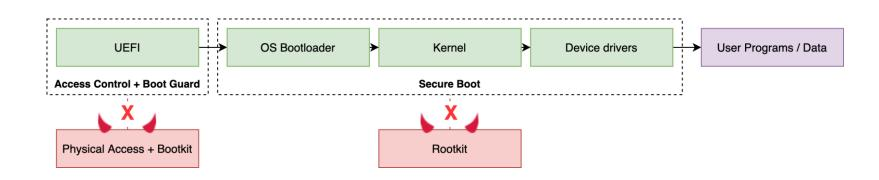






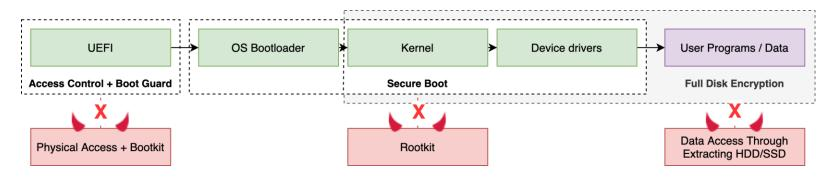
- 1. BIOS access control
- 2. Secure Boot
- 3. Boot Guard
  - Protects against malicious firmware implants
  - Cryptographically verifies BIOS integrity







- 1. BIOS access control
- 2. Secure Boot
- 3. Boot Guard
- 4. Full Disk Encryption
  - Protects against physical data extraction
  - Encrypts user data + OS root (depending on FDE config)



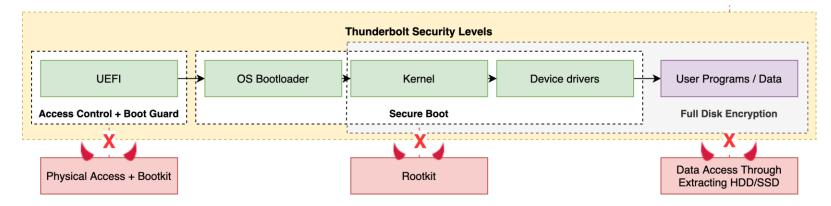




Malicious TB Device

(DMA Attack)

- 1. BIOS access control
- 2. Secure Boot
- 3. Boot Guard
- 4. Full Disk Encryption
- 5. Thunderbolt Security Levels

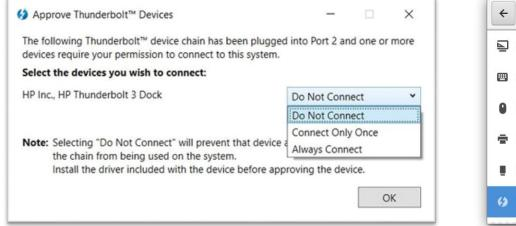


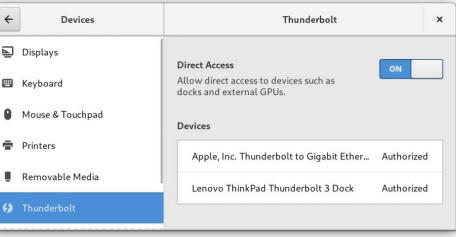




## **Thunderbolt Security Architecture**

- Security Levels access control system enabling users to authorize trusted device only
- Introduced in Thunderbolt 2
- No authorization = No PCIe tunneling







# **Thunderbolt Security Architecture**

Thunderbolt devices authenticate to the host using the following metadata:

- Device ID: 16-bit device identifier
- Device name: ASCII string
- Vendor ID: 16-bit vendor identifier
- Vendor name: ASCII string
- Universally Unique Identifier (UUID): 64-bit number uniquely identifying device, fused in silicon

	MacBook Pro	xiphorus@firebird:∞\$ tbtadm topology	Attached Thunderbolt <sup>™</sup> Devices -      D	⊐ ×
W Hardware ATA Apple Pay Audio Bluetooth Camera Card Reader Controller Diagnostics Disc Burning Ethernet Cards Fibre Channel FireWire Graphics/Displays Hardware RAD	Thunderbolt Bavice Tree  Thunderbolt Bavice Tree Thunderbolt Bavit GTC3DEU  Vendor Name: IOGEAR Device Name: GTC3DEU Vendor ID: 0x88	Controller 0 Details: Name: XPS 15 9570, Dell Security level: SL0 (none) GTC3DEU, IOGEAR Details: Route-string: 0-1 Authorized: Yes	Attached Devices Chains  Thunderbolt**Controller 1  Port 1  Octan, GTC3DEU	
Memory NV/MExpress PCI Parallel SCSI Porinters SAS SATA/SATA Express	Device (b):         0x7004           Device Revision:         0x1           UID:         0x008 DBA3FD8D8AD00           Route String:         1           Firmware Version:         25,1           Port (Upbram):         0pt/sec connected           Link: Status:         0x2           Speed:         Up to 400b/s x1           Current Link: Width:         0x2           Link: Contain:         0x2	└── In ACL: No └── UUID: 00add8d8-3faa-bd00-ffff-fffffffffff xiphorus@firebird:~\$ ■	Device Information Name: IOGEAR GTC3DEU Vendor: IOGEAR Model: GTC3DEU Connection Status: Connected Power Mode: Bus Power	



# **Thunderbolt Security Levels**

	Definition
<b>SLO</b> None	<ul> <li>No security (legacy mode)</li> </ul>
<b>SL1</b> User	<ul> <li>Device authorization ACL based on UUID</li> <li>UUID fused in silicon</li> <li>Default setting on all PCs</li> </ul>
<b>SL2</b> Secure	<ul> <li>Device authorization based on UUID (SL1), <i>plus</i></li> <li>Cryptographic device authentication (challenge-response)</li> </ul>
<b>SL3</b> No PCIe tunneling	<ul> <li>Disable all Thunderbolt connectivity</li> <li>USB and/or DisplayPort tunneling only</li> </ul>
<b>SL4</b> Disable daisy- chaining	Terminate PCIe tunneling at first TB device (some Titan Ridge controllers only)
Pre-boot protection	PCIe tunneling enabled only if Thunderbolt device previously authorized by user

Security Levels prevent malicious TB devices from accessing PCIe domain, thereby protecting against:

Device-to-host DMA attacks

- Device-to-device (P2P) DMA attacks
- PCI ID spoofing to target vulnerable device drivers
- TLP source ID spoofing



# **Introduction to Thunderspy**

- Previous research:
  - Before Security Levels: attacks primarily focus on PCIe-level DMA attacks to compromise Thunderbolt security
  - After Security Levels: attacks require cooperation of user, i.e. inadvertently connecting malicious peripherals
- Thunderspy is a new class of vulnerabilities that breaks Thunderbolt protocol security
- First attack on Thunderbolt Security Levels
- 7 vulnerabilities and 9 practical exploitation scenarios



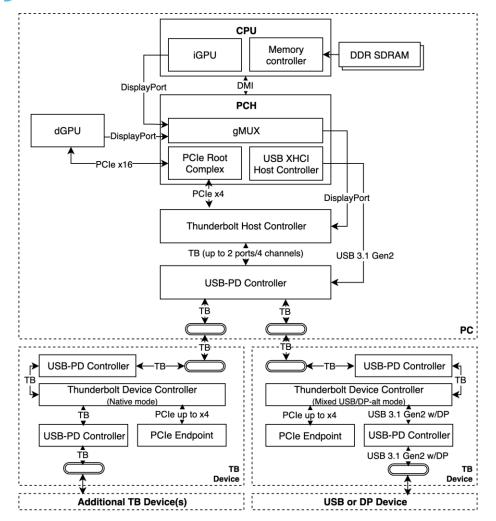


# **Identifying attack surfaces**

- Thunderbolt is a proprietary standard
- Protocol specifications not publicly documented
- Hardware architecture not publicly documented
- Dissected various Thunderbolt devices and Thunderbolt-equipped systems



# **Our Analysis of TB Hardware Architecture**






# **Identifying attack surfaces**

- Thunderbolt is a proprietary standard
- Protocol specifications not publicly documented
- Hardware architecture not publicly documented
- Dissected various Thunderbolt devices and Thunderbolt-equipped systems




### **Thunderbolt Devices**






### **NetStor Thunderbolt NVMe Enclosure**






### **NetStor Thunderbolt NVMe Enclosure**



23




# Intel JHL6540 Thunderbolt Controller



- 4 channel, dual-port Thunderbolt 3 controller
- Up to 20 Gbit per channel
- Supports Host and Endpoint mode
- "Alpine Ridge" generation:
  - DisplayPort 1.2
  - Integrated HDMI 2.0 LSPcon
  - USB 3.1 passthrough
  - USB-PD + 100W charging
- BGA package
- No public datasheets
- Not much we can do without more invasive techniques



### **TPS65983 USB-PD Controller**



### TEXAS INSTRUMENTS

#### **TPS65983** SLVSD93A-OCTOBER 2015-REVISED APRIL 2016

### TPS65983 USB Type-C and USB PD Controller, Power Switch, and High Speed Multiplexer

#### 1 Features

- · USB Power Delivery (PD) Controller
  - Mode Configuration for Source (Host), Sink (Device), or Source-Sink
  - Bi-Phase Marked Encoding/Decoding (BMC) \_
- Physical Layer (PHY) Protocol \_
- Policy Engine \_
- Configurable at Boot and Host-Controlled
- USB Type-C Specification Compliant
- Detect USB Cable Plug Attach \_
- Cable Orientation and Role Detection
- Assign CC and VCONN Pins \_
- Advertise Default, 1.5 A or 3 A for Type-C Power
- Port Power Switch
- 5-V, 3-A Switch to VBUS for Type-C Power \_
- 5-V to 20-V, 3-A Bidirectional Switch to or from VBUS for USB PD Power
- 5-V, 600-mA Switches for VCONN
- Overcurrent Limiter, Overvoltage Protector \_
- Slew Rate Control
- Hard Reset Support \_
- Port Data Multiplexer
- USB 2.0 HS Data, UART Data, and Low Speed Endpoint
- Sideband Use Data for Alternate Modes (DisplayPort and Thunderbolt<sup>™</sup>)
- Power Management

- Gate Control and Current Sense for External 5-V to 20-V. 5-A Bidirectional Switch (Back-to-Back NFETs)
- Power Supply from 3.3-V or VBUS Source
- 3.3-V LDO Output for Dead Battery Support
- BGA MicroStar Junior Package
- 0.5-mm Pitch
- Through-Hole Via Compatible for All Pins \_

#### 2 Applications

Thunderbolt 3 Devices

#### 3 Description

The TPS65983 is a stand-alone USB Type-C and Power Delivery (PD) controller providing cable plug and orientation detection at the USB Type-C connector. Upon cable detection, the TPS65983 communicates on the CC wire using the USB PD protocol. When cable detection and USB PD negotiation are complete, the TPS65983 enables the appropriate power path and configures alternate mode settings for internal and (optional) external multiplexers.

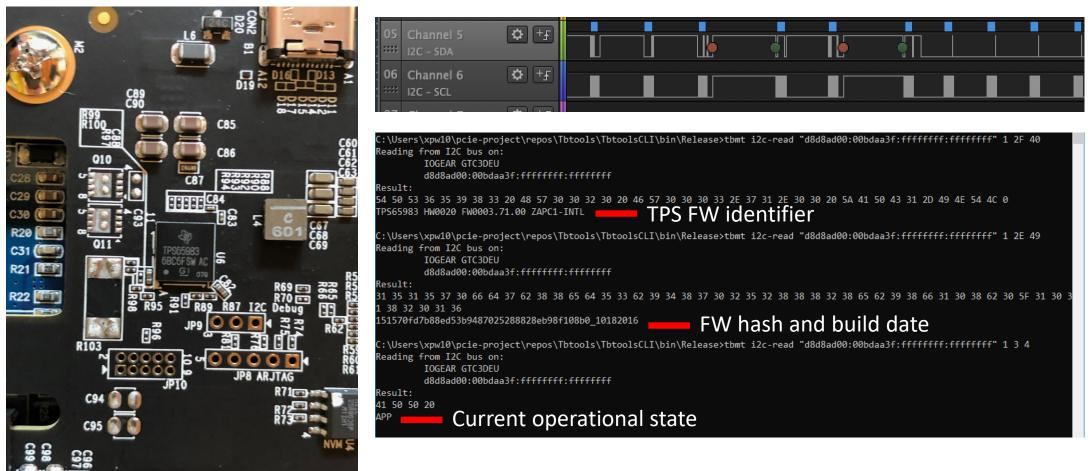
Device	Information <sup>(1</sup>
--------	---------------------------

PART NUMBER	PACKAGE	BODY SIZE (NOM)
TPS65983	BGA MICROSTAR JUNIOR (96)	6.00 mm × 6.00 mm

(1) For all available packages, see the orderable addendum at the end of the data sheet.




### **TPS65983 USB-PD Controller**





### Macronix MX25R8035F





INTERNATIONAL CO., LTD.

### MX25R8035F

#### Ultra Low Power 8M-BIT [x 1/x 2/x 4] CMOS MXSMIO<sup>®</sup> (SERIAL MULTI I/O) FLASH MEMORY

1. FEATURES

#### GENERAL

- Supports Serial Peripheral Interface -- Mode 0 and Mode 3
- 8,388,608 x 1 bit structure or 4,194,304 x 2 bits (two I/O mode) structure or 2,097,152 x 4 bits (four I/O mode) structure
- Equal Sectors with 4K byte each, or Equal Blocks with 32K/64K byte each
   Any Block can be erased individually
- Single Power Supply Operation
- Operation Voltage: 1.65V-3.6V for Read, Erase and Program Operations
- Latch-up protected to 100mA from -1V to Vcc +1V

#### PERFORMANCE

- High Performance
  - Fast read
  - 1 I/O: 108MHz with 8 dummy cycles
  - 2 I/O: 104MHz with 4 dummy cycles, equivalent to 208MHz
  - 4 I/O: 104MHz with 2+4 dummy cycles, equivalent to 416MHz
- Fast program and erase time
- 8/16/32/64 byte Wrap-Around Burst Read Mode
- Ultra Low Power Consumption
- Minimum 100,000 erase/program cycles
- 20 years data retention

#### SOFTWARE FEATURES



### **Thunderbolt 3 Controller Firmware**

0x004196	FF	FF	FF	FF	FF	<u>ÿÿÿÿÿÿÿÿÿÿÿÿÿÿÿÿÿÿÿÿÿÿÿÿÿÿÿ</u>																		
0x0041AD	FF	FF	FF	FF	FF	<u>ÿÿÿÿÿÿÿÿÿÿÿÿÿÿÿÿÿÿÿÿÿÿÿÿÿÿ</u>																		
0x0041C4	FF	FF	FF	FF	FF	<u>ÿÿÿÿÿÿÿÿÿÿÿÿÿÿÿÿÿÿÿÿÿÿÿÿÿÿ</u>																		
0x0041DB	FF	FF	FF	FF	FF	ÿÿÿÿÿÿÿÿÿÿÿÿÿÿÿÿÿÿÿÿÿÿÿÿÿÿ																		
0x0041F2	FF	44	52	4F	4D	20	20	20	20	FF	ÿÿÿÿÿÿÿÿÿÿÿÿÿÿÿ <mark>DROM ÿ</mark>													
0x004209	FF	7F	00	00	00	00	00	00	58	00	D8	7D	45	3F	01	5C	00	ÿÿÿÿÿÿÿ,X.Ø}E?.∖.						
0x004220	58	00	1C	61	01	01	08	81	80	02	80	00	00	00	08	82	90	01	80	00	00	00	08	Х. а
0x004237	83	80	04	80	01	00	00	08	84	90	03	80	01	00	00	02	C5	0B	86	20	01	00	DC	ÅÜ
0x00424E	00	00	00	00	00	03	87	80	05	88	50	00	00	02	С9	02	CA	05	8 B	50	00	00	0A	PÉ.ÊP
0x004265	01	4E	65	74	53	74	6F	72	00	0B	02	4E	41	36	31	31	54	42	33	00	00	00	00	.NetStorNA611TB3
0x00427C	00	00	00	00	00	00	00	00	00	00	00	00	00	00	00	00	00	00	00	00	00	00	00	
0x004293	00	00	00	00	00	00	FF	FF	FF	FF	FF	·····												
0x0042AA	FF	FF	FF	FF	FF	<u>ÿÿÿÿÿÿÿÿÿÿÿÿÿÿÿÿÿÿÿÿÿÿÿÿ</u>																		
0x0042C1	FF	FF	FF	FF	FF	ÿÿÿÿÿÿÿÿÿÿÿÿÿÿÿÿÿÿÿÿÿÿÿÿÿÿ																		
0x0042D8	FF	FF	FF	FF	FF	ÿÿÿÿÿÿÿÿÿÿÿÿÿÿÿÿÿÿÿÿÿÿÿÿÿÿ																		
0x0042EF	FF	FF	FF	FF	FF	<u>ÿÿÿÿÿÿÿÿÿÿÿÿÿÿÿÿÿÿÿÿÿÿÿÿÿ</u>																		
0x004306	FF	FF	FF	FF	FF	ÿÿÿÿÿÿÿÿÿÿÿÿÿÿÿÿÿÿÿÿÿÿÿÿÿÿ																		

struct tb\_drom\_header { /\* BYTE 0 \*/ u8 uid\_crc8; /\* checksum for uid \*/ /\* BYTES 1-8 \*/ u64 uid; /\* BYTES 9-12 \*/ u32 data\_crc32; /\* checksum for data\_len bytes starting at byte 13 \*/ /\* BYTE 13 \*/ u8 device\_rom\_revision; /\* should be <= 1 \*/ u16 data\_len:10; u8 \_\_unknown1:6; /\* BYTES 16-21 \*/ u16 vendor id; u16 model\_id; u8 model\_rev; u8 eeprom\_rev; } packed;

- Device ROM stores Thunderbolt device identity
  - Device name •

Vendor name

Device ID •

Vendor ID •

• UUID? Yes, but only 2 out of 8 bytes



### **Thunderbolt 3 Controller Firmware**

0x03760A FF FF FF FF FF FF FF 41 00 00 00 45 7F B9 8B 84 DF 8E E5 DE 3C 44 A9 0B ÿÿÿÿÿÿA...E.¹..ß.åÞ<D© 0x037621 62 C4 8F 54 1D A8 94 24 F4 B4 8D 57 00 2B B9 1B FE 9C 4A 14 72 81 A8 bÄ.T ".\$ô'.W.+1.b.J.r." 0x037638 2A C2 59 49 8E A0 86 86 BE 55 12 29 79 06 91 34 DD 2F 52 69 42 BE CE \*ÂYI. ..¾U.)y..4Ý/RiB¾Î 0x03764F A3 BC 4E B4 BF F2 A1 F3 C9 7C EE B7 B3 51 71 62 E1 C6 12 48 56 F8 20 £‰N´¿ò;óÉ|î⋅³QqbáÆ.HVø 0x037666 BC 39 3D 3B 00 52 36 C2 DF 9A 39 C8 22 9A 5A 00 79 F2 11 5F 1F 35 90 1/49=:.R6Â6.9È".Z.vò.\_ 5. 0x03767D 6F 65 1A ED 0E 6D 74 5F 29 4D 02 2C FA 7B 69 97 50 63 CB 05 B1 D8 C0 oe.í.mt\_)M.,ú{i.PcË.±ØÀ 0x037694 2F D9 82 F1 09 4F B9 69 5E C9 A7 7F 53 97 9C 95 F8 C2 88 69 C2 46 A1 /Ù.ñ 0¹i^ɧ.S...øÂ.iÂFi 0x0376AB C8 68 AF EB 12 B0 A2 F4 11 5B 68 10 B4 08 24 D2 B7 3A C1 28 89 7C 85 Èh⁻ë.°¢ô.[h.´.\$Ò.:Á(.Ⅰ. 0x0376C2 04 D4 24 14 9C 34 A1 68 D1 7E 41 35 F8 7A 67 FD 8A D8 C2 F4 C9 F7 DF .Ô\$..4;hÑ~A5øzqý.ØÂôÉ÷ß 0x0376D9 A0 28 E8 69 9B 34 AE B4 A0 FB 17 0C FC 50 B4 02 0A 8D FF 5C 9C 9E 78 (èi.4®´ û. üP´. .ÿ∖..x 0x0376F0 BB EB 1C D6 0F A5 F7 A9 7D 2B FA B5 20 4B ED CD 63 4C 97 13 EA 88 73 ȑ Ö.¥÷©}+úu KíÍcL..ê.s 0x037707 F0 FB 31 8B 27 46 3B 6F 54 B6 09 69 A9 01 00 01 00 FF FF FF FF FF FF Åû1.'F;oT¶ i0....ÿÿÿÿÿÿ

0x036FC9	FF	FF	FF	FF	FF	FF	FF	FF	FF	FF	FF	FF	FF	FF	FF	FF	FF	FF	FF	FF	FF	FF	FF	FF	FF	<u>ŸŸŸŸŸŸŸŸŸŸŸŸŸŸŸŸŸŸŸŸŸ</u>
0x036FE2	FF	FF	FF	FF	FF	FF	FF	FF	FF	FF	FF	FF	FF	FF	FF	FF	FF	FF	FF	FF	FF	FF	FF	FF	FF	ŷŷŷŷŷŷŷŷŷŷŷŷŷŷŷŷŷŷŷŷŷŷŷŷŷ
0x036FFB	FF	FF	FF	FF	FF	53	45	43	20	44	47	53	54	FF	FF	FF	FF	FF	FF	FF	FF	40	00	00	00	ÿÿÿÿÿ <mark>SEC DGST</mark> ÿÿÿÿÿÿÿÿ
0x037014	13	F0	28	69	CA	AF	B 5	5F	9F	00	4D	С3	65	6E	81	15	D4	4A	3 B	A6	CØ	40	84	6A	C2	.ð(iÉ⁻µMÃenÔJ;¦À@.jÂ
0x03702D	50	68	78	BC	26	30	59	D6	C9	94	B5	87	00	51	3D	B3	B9	DE	81	95	88	22	9B	20	0C	Phx¾&0YÖÉ.µQ= <sup>31</sup> Þ".
0x037046	F7	Α9	16	06	D2	1E	DF	68	94	81	61	FD	ΒE	57	21	54	27	CF	5E	45	57	ΕA	С3	E2	1D	÷©Ò ßhaý¾W!T'Ï^EWêÃâ
0x03705F	25	31	3F	61	07	D4	18	87	52	88	89	Α4	6D	C7	0D	71	F9	CE	B9	19	Ε6	09	71	82	68	%1?a.ÔR¤mÇ qùι.œ q.h
0x037078	70	28	DE	8 E	71	FC	56	2E	FD	96	23	B5	D9	BB	57	57	AF	AE	D2	26	7C	9A	ZC	71	2F	p(Þ.qüV.ý.#µÙ»WW⁻®Ò&∣.,q∕
0x037091	02	21	6C	0A	4B	CØ	66	D0	СС	Α5	77	4F	17	4 F	CF	66	13	Α7	81	37	BB	0 F	8 B	79	00	.!l KÀfÐÌ¥w0.0Ïf.§.7»y.
0x0370AA	0 E	F0	B 8	AD	9B	C9	9B	B9	7C	86	39	C9	ΕE	9F	91	D2	D3	FA	41	BB	57	ΕØ	B1	AZ	C1	.ðÉ.¹∣.9ÉîÒÓúA»Wà±¢Á
0x0370C3	15	ØD	Ε3	20	6F	CØ	5 E	СС	ΒD	63	C6	85	34	Α4	ZD	DF	СВ	F7	83	37	6E	6D	5F	2F	13	. ā oÀ^̽cÆ.4¤-ßË÷.7nm_/.
0x0370DC	27	Α5	C1	Ε6	B 2	F6	46	06	ØD	Α4	4F	6F	D7	6E	18	73	10	B3	ΕA	Ε1	8 E	91	AB	55	73	'¥Áæ²öF. ¤Oo×n.s.³êá«Us
0x0370F5	CZ	54	D2	F4	97	CE	A6	15	0A	75	80	F9	76	C9	42	FA	FA	26	C8	CØ	31	F3	СС	A1	68	ÂTÒô.İ . u.ùvÉBúú&ÈÀ1óÌ¡h
0x03710E	08	4A	00	80	25	21	FF	FF	FF	FF	FF	FF	FF	FF	FF	FF	FF	FF	FF	FF	FF	FF	FF	FF	FF	.J%!ÿÿÿÿÿÿÿÿÿÿÿÿÿÿÿÿÿÿÿÿÿ

- Embedded in firmware
  - Public key (fingerprint likely stored in silicon)
  - Signed digest
- Device ROM stores Thunderbolt device identity
  - Device name

Vendor name

Device ID

• Vendor ID

• UUID (partial)

What is covered by the signature?



# Thunderspy: Vulnerability 1 + 2

- What is covered by the signature?
  - Not the DROM...
- Vulnerability 1: Inadequate firmware verification schemes
  - Firmware authenticated when updating from host, but not adequately upon connecting device, during boot, or resuming from sleep
  - Signature verification does not cover Thunderbolt device identity
- Vulnerability 2: Weak device authentication scheme
  - None of the identifiers linked to Thunderbolt PHY or each other, cryptographically or otherwise
  - E.g. can spoof arbitrary vendor ID that doesn't match vendor name

Thunderbolt Bus 0			
▼Thunderbolt Sta			
	to Gigabit Ethernet	Adapter	
Thunderbolt Bus 1			
ClubberNut			
ClubberNut:			
Vendor Name:	TotallyLegit		
Device Name:	ClubberNut		
Device Name: Vendor ID:	ClubberNut 0x6F		
Device Name: Vendor ID:	ClubberNut 0x6F 0xE		
Device Name: Vendor ID: Device ID:	ClubberNut 0x6F 0xE	1600	
Device Name: Vendor ID: Device ID: Device Revision: UID:	ClubberNut 0x6F 0xE 0x1 0x006F645621311	1600	
Device Name: Vendor ID: Device ID: Device Revision: UID: Firmware Version:	ClubberNut 0x6F 0xE 0x1 0x006F645621311	1600	
Device Name: Vendor ID: Device ID: Device Revision: UID: Note String. Firmware Version: Port (Upstream):	ClubberNut 0x6F 0xE 0x1 0x006F645621311		
Device Name: Vendor ID: Device ID: Device Revision: UID: Firmware Version:	ClubberNut 0x6F 0xE 0x1 0x006F645621311	1600 Device connected 0x2	
Device Name: Vendor ID: Device ID: Device Revision: UID: Note String. Firmware Version: Port (Upstream): Status: Link Status:	ClubberNut 0x6F 0xE 0x1 0x006F645621311	Device connected 0x2	
Device Name: Vendor ID: Device ID: Device Revision: UID: Note String. Firmware Version: Port (Upstream): Status:	ClubberNut 0x6F 0xE 0x1 0x006F645621311 5 25,1	Device connected	



# **Thunderbolt 3 Controller Firmware**

Thunderbolt<sup>™</sup> 3 Security Features details and definitions

### Authenticating newly attached device

Firmware and software supported feature that requires user approval before allowing a PCIe capable Thunderbolt<sup>™</sup> connection for the first time, supported on Thunderbolt<sup>™</sup> starting in 2013

### **Cryptographic Authentication**

Cryptographic authentication of connection to help prevent a peripheral device to be spoofed to masquerade as an "approved" device to the user (authentication of the connection), supported from Thunderbolt™ 2 products onward, starting in 2014

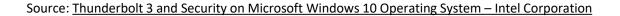
#### Separating Thunderbolt<sup>™</sup> data stream

Separating Thunderbolt<sup>™</sup> data stream from display tunneling to help prevent walk-up access of PCIe unless it is specifically allowed.

### <u>Unique ID number</u>

Every Thunderbolt 3 Controller has a unique ID fused in silicon during production, this allows to identify a specific device

Statement inaccurate, but interesting emphasis on TB3





### **Thunderbolt 2 Controller Firmware**

0x0D938 FF 00 00 00 92 80 29 00 03 00 00 00 90 80 29 00 00 00 02 1B 17 ÿ....).....)..... 0x0D94D 40 29 00 B6 1A 96 04 2C FC A7 00 1E D2 00 00 51 40 29 00 FF 00 @).¶...,ü§. Ò..Q@).ÿ. 0x0D962 00 00 52 40 29 00 03 00 00 00 50 40 29 00 10 BB 00 02 32 00 30 ...R@).....P@)...»...2.0 0x0D977 00 FF FF FF FF 00 40 A2 00 FF FF FF FF 00 20 29 00 00 00 00 00 .ÿÿÿÿ.@¢.ÿÿÿÿ. )..... 5x .À<sup>1</sup>..4.0.ÿÿÿÿÿÿÿÿÿ 0x0D98C 35 78 A0 00 C0 B9 00 00 34 00 30 00 FF FF FF ÿÿÿÿÿÿÿÿÿÿÿÿÿÿÿÿDROM 20 0x0D9B6 20 20 FF FF FF FF FF FF FF FF E3 00 65 B9 94 FA A0 58 00 F FF ÿÿÿÿÿÿÿÿä.e<sup>1</sup>.ú X.Ïÿ 0x0D9CB D2 F6 01 70 00 3D 00 0A 00 01 01 00 01 00 8 82 Óö.p.=. .... 0x0D9E0 90 01 80 00 00 00 08 83 80 04 80 01 00 00 08 84 90 03 80 01 00 ..Å .`..J...... . 0x0D9F5 00 02 C5 0B 86 60 01 00 4A 00 00 00 00 00 03 87 80 03 88 A0 02 É...P....Ë.Ì...CalDigit, 0x0DA0A C9 05 8A 50 00 00 02 CB 02 CC 11 01 43 61 6C 44 69 67 69 74 2C Inc....Thunderbolt S 0x0DA1F 20 49 6E 63 2E 00 18 02 54 68 75 6E 64 65 72 62 6F 6C 74 20 53 tation 2..... ....ÿ ÿÿÿÿÿÿÿÿÿÿÿÿÿÿÿÿÿÿÿÿÿÿÿ <u>ÿÿÿÿÿÿÿÿÿÿÿÿÿÿÿÿÿÿÿÿÿÿÿÿÿ</u>

• UUID stored in plaintext, not covered by any signatures

### Thunderbolt Device Tree Thunderbolt Bus 0

Thunderbolt Bus 1

Thunderbolt Station 2

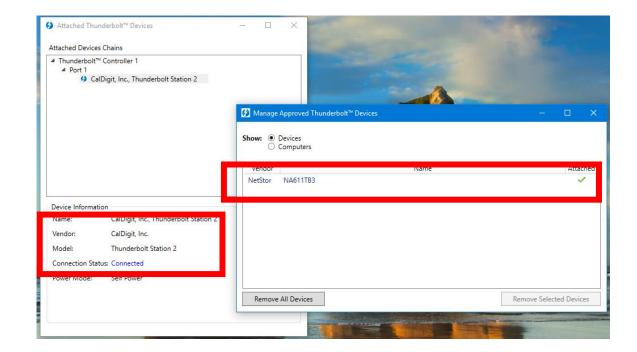
#### Thunderbolt Station 2:

Vendor Name: Device Name: Vendor ID: Device ID:	CalDigit, Inc. Thunderbolt Statio 0x3D 0xA	n 2
UID:	0x0058A0FA94B9	6500
Firmware Version: Port (Upstream): Status: Link Status: Speed: Current Link W Cable Firmward Cable Serial Nit Link Controller	e Version:	Device connected 0x2 Up to 20Gb/s x1 0x2 1.0.16 C4M251502HGF797AP 0.14.0
Port: Status: Link Status: Speed: Current Link W Link Controller	/idth: Firmware Version:	No device connected 0x7 Up to 20Gb/s x1 0x1 0.14.0



# **Thunderbolt 2 Controller Firmware**

- UUID stored in plaintext, not covered by any signatures
- TB2 device can spoof TB3 devices
- Device identified as previously authorized = profit!





# **Thunderspy: Vulnerability 3 + 4**

### • Vulnerability 3: Use of unauthenticated device metadata

- DROM not cryptographically verified
- When combined with vulnerability 1 + 2, enables arbitrary identities and cloning user-authorized devices

### • Vulnerability 4: Downgrade attack

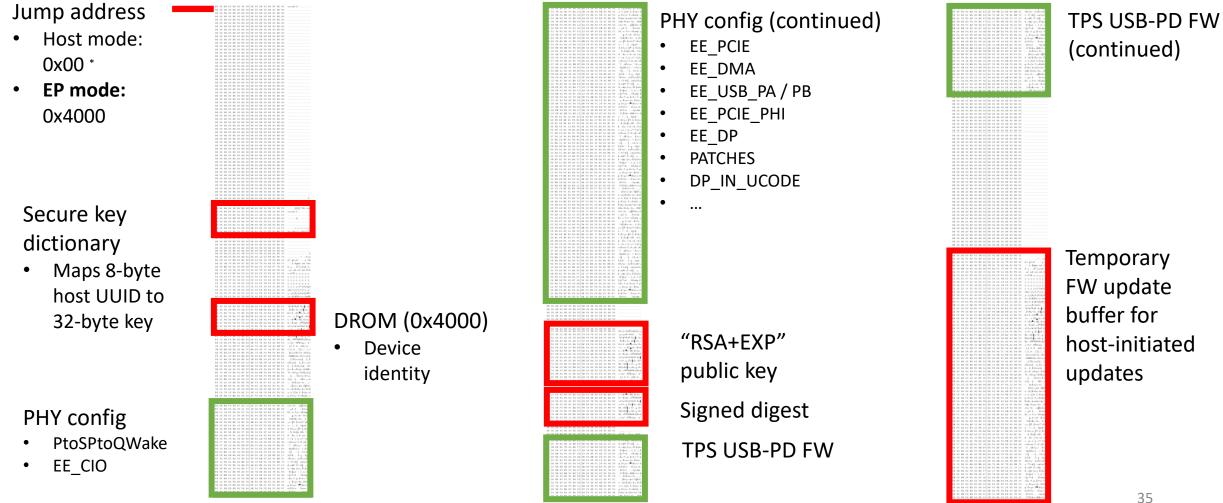
 Backwards compatibility with subjects Thunderbolt 3 systems to vulnerability introduced by Thunderbolt 2 hardware

### • Exploitation scenarios

- 3.1.1 3.1.3: Cloning victim devices with and without physical device access
- Demonstrates spoofing victim device identity on arbitrary attacker device



### **Device Controller Firmware Outline**



\*Offset varies by controller model, FW revision, and presence of secure key dictionary



# **Identifying attack surfaces**

- Thunderbolt is a proprietary standard
- Protocol specifications not publicly documented
- Hardware architecture not publicly documented
- Dissected various Thunderbolt devices and Thunderbolt-equipped systems



## **Thunderbolt-Equipped Systems**









- Five vendors, seven generations of systems: Intel, Lenovo, HP, Dell, Apple (2013 – 2020)
- Five generations of Thunderbolt controllers: Falcon Ridge (TB2), Alpine Ridge-2015, Alpine Ridge-2016, Titan Ridge, Ice Lake (TB3)











## Lenovo ThinkPad P1 (2019)





## **Host Controller: Key Questions**

- UEFI enables user switching Thunderbolt Security Levels
  - DXE programs TB controller upon setting SL, so UEFI stores SL state?
- SL1+2 require storing device UUIDs
  - Device ACL?





## **Host Controller Firmware Outline**

Jump address

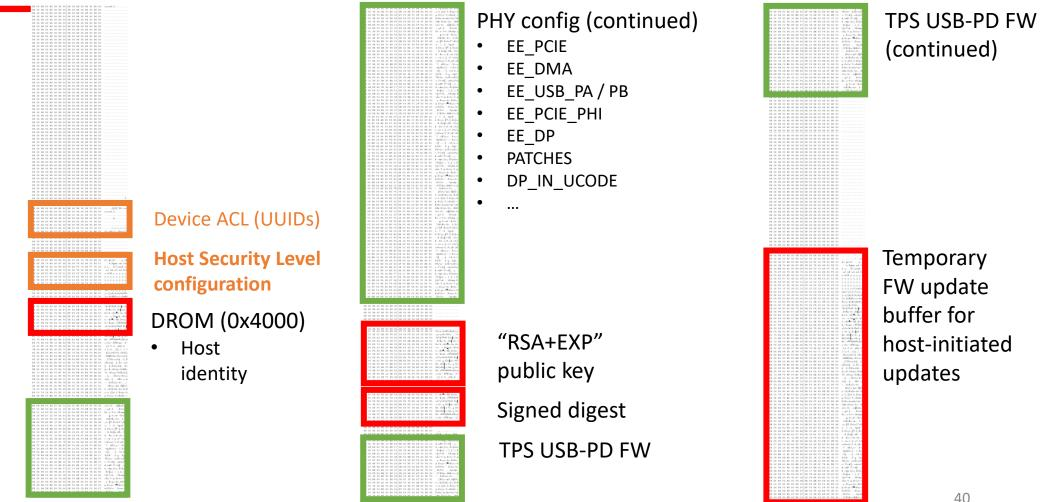
- Host mode: 0x00 \*
- EP mode: 0x4000

#### No secure key dictionary

(stored on OS disk; pre-boot auth appears based on UUID only)

#### PHY config

- **PtoSPtoQWake**
- EE\_CIO



\*Offset varies by controller model, FW revision, and currently active Security Level



## **Thunderspy: vulnerability 5**

## • Vulnerability 5: Use of unauthenticated controller configurations

- Two state machines: UEFI and host controller FW maintain SL state
- Host controller FW overrides UEFI state
- FW signature does not cover security configuration

## Exploitation scenario

- 3.2.1: Disabling Thunderbolt security (SL1/SL2), or restoring Thunderbolt connectivity when disabled (SL3)
  - Demonstrates attacking host controller firmware: patch SL to 0 (no security)
  - Works against every Security Level
  - Enables restoring TB connectivity, even user disabled it (SL3)



## **SPI Flash: Write Protection**

#### W25Q80DV/DL



#### 7.1.6 Complement Protect (CMP)

The Complement Protect bit (CMP) is a non-volatile read/write bit in the status register (S14). It is used in conjunction with SEC, TB, BP2, BP1 and BP0 bits to provide more flexibility for the array protection. Once CMP is set to 1, previous array protection set by SEC, TB, BP2, BP1 and BP0 will be reversed. For instance, when CMP=0, a top 4KB sector can be protected while the rest of the array is not; when CMP=1, the top 4KB sector will become unprotected while the rest of the array become read-only. Please refer to the Status Register Memory Protection table for details. The default setting is CMP=0.

#### 7.1.7 Status Register Protect (SRP1, SRP0)

The Status Register Protect bits (SRP1 and SRP0) are non-volatile read/write bits in the status register (S8 and S7). The SRP bits control the method of write protection: software protection, hardware protection, power supply lock-down or one time programmable (OTP) protection.

SRP1	SRP0	/WP	Status Register	Description
0	0	x	Software Protection	/WP pin has no control. The Status register can be written to after a Write Enable instruction, WEL=1. [Factory Default]
0	1	0	Hardware Protected	When /WP pin is low the Status Register locked and can not be written to.
0	1	1	Hardware Unprotected	When /WP pin is high the Status register is unlocked and can be written to after a Write Enable instruction, WEL=1.
1	0	x	Power Supply Lock-Down	Status Register is protected and can not be written to again until the next power-down, power-up cycle. <sup>(1)</sup>
1	1	x	One Time Program <sup>(2)</sup>	Status Register is permanently protected and can not be written to.
Note:				

Special order, yet some TB controller flash samples appear to ship support

1. When SRP1, SRP0 = (1, 0), a power-down, power-up cycle will change SRP1, SRP0 to (0, 0) state.

2. This feature is available upon special order. Please contact Winbond for details.



## **Thunderspy: vulnerability 6**

- Vulnerability 6: SPI flash interface deficiencies
  - Host controller FW maintains SL state (vulnerability 5)
  - SPI flash write protection allows preventing user to change SL
    - On supported flash, irrevocable OTP write protection turns it into ROM

## • Exploitation scenarios

- 3.3.1 3.1.3: Rendering SLO permanent and blocking future firmware updates
- Demonstrates ability to patch SL to 0 (vuln 5), then render it permanent (vuln 6)
- Shown in demo 1



# Summary: Thunderspy Attack Methods (selected)

Attack method 1 Exploitation scenarios: 3.2.1, 3.3.1, 3.3.2, 3.3.3	<ul> <li>Attack Thunderbolt host controller firmware to disable Thunderbolt security. System will accept any arbitrary attacker devices.</li> <li>Requires brief access to laptop (~ 5 min) and reprogramming host controller firmware</li> <li>Does not require access to victim's Thunderbolt devices</li> </ul>
Attack method 2 Exploitation scenarios: 3.1.1, 3.1.3	<ul> <li>Clone user-authorized Thunderbolt device identity to an arbitrary attacker device. System will accept attacker device as being legitimate, user-authorized device.</li> <li>Does not require reprogramming host controller firmware</li> <li>Requires brief access to one of victim's Thunderbolt devices (~ 5 min)</li> </ul>
Impact (both)	<ul> <li>Unrestricted read and write access to system memory (DMA)</li> <li>Access data from encrypted drives</li> <li>Persistent access possible, by e.g. (i) exploiting Thunderspy vulnerability 6, or (ii) installing rootkit to ensure continued access without requiring Thunderspy</li> </ul>

For additional exploitation scenarios, please refer to the vulnerability report.



# Demo – Unlocking Windows PC in 5 minutes using attack method 1

Edited to fit Black Hat session. Please refer to our <u>YouTube recording</u> for the complete real-time footage.



## **Thunderbolt Security Levels – Revisited**

	Definition	
<b>SLO</b> None	No security (legacy mode)	
<b>SL1</b> User	<ul> <li>Device authorization ACL based on UUID</li> <li>UUID fused in silicon</li> <li>Default setting on all PCs</li> </ul>	
<b>SL2</b> Secure	<ul> <li>Device authorization based on UUID (SL1), <i>plus</i></li> <li>Cryptographic device authentication (challenge-response)</li> </ul>	
<b>SL3</b> No PCIe tunneling	<ul> <li>Disable all Thunderbolt connectivity</li> <li>USB and/or DisplayPort tunneling only</li> </ul>	
<b>SL4</b> Disable daisy- chaining	Terminate PCIe tunneling at first TB device (some Titan Ridge controllers only)	
Pre-boot protection	PCIe tunneling enabled only if Thunderbolt device previously authorized by user	



## **Thunderbolt Security Levels – Revisited**

	Definition	What we found it to mean
<b>SLO</b> None	<ul> <li>No security (legacy mode)</li> </ul>	
<b>SL1</b> User	<ul> <li>Device authorization ACL based on UUID</li> <li>UUID fused in silicon</li> <li>Default setting on all PCs</li> </ul>	<ul> <li>UUID not so unique – can be spoofed</li> <li>UUID not fused in silicon</li> </ul>
<b>SL2</b> Secure	<ul> <li>Device authorization based on UUID (SL1), <i>plus</i></li> <li>Cryptographic device authentication (challenge-response)</li> </ul>	Keys stored in plaintext on device SPI flash – can be cloned
<b>SL3</b> No PCIe tunneling	<ul> <li>Disable all Thunderbolt connectivity</li> <li>USB and/or DisplayPort tunneling only</li> </ul>	until the attacker reprograms the controller firmware to SLO (no security)
<b>SL4</b> Disable daisy- chaining	Terminate PCIe tunneling at first TB device (some Titan Ridge controllers only)	To connect malicious device, simply unplug existing device or pick another TB port
Pre-boot protection	PCIe tunneling enabled only if Thunderbolt device previously authorized by user	All security levels broken, so has no effect



## **Thunderspy PoC Tools**

#### **Thunderbolt Controller Firmware Patcher**

#### https://github.com/BjornRuytenberg/tcfp

<pre>0xiphorus@xplptp://vlumes/Data/PCIe-project/repos/tcfp\$ python3 tcfp.py parse samples/intel-nuc&amp;i3beh-M45PE&amp;0-nvm33-user.bin Vendor ID : 0x15da PCI ID : 0x15da PCI Device Name : JHL6340 Thunderbolt 3 Bridge (C step) [Alpine Ridge 2C 2016] Model ID : 0x6357 NVM version : 1 (0x1) Vendor : Intel Corporation Device : NUC&amp;BEB Security Level : SL1 0xiphorus@xplptp://volumes/Data/PCIe-project/repos/tcfp\$ python3 tcfp.py parse samples/hp-zbook-studio-g4-W25Q80.V-nvm41-secure.bin Vendor ID : 0xf0 PCI D: 0x15d3 PCI Device Name : JHL6540 Thunderbolt 3 Bridge (C step) [Alpine Ridge 4C 2016] Model ID : 0x826b NVM version : 1 (0x1) Vendor ID : 0x82cb NVM version : 1 (0x1) Vendor IP, Inc. Device : HP ZBook Studio 64 Security Level : SL2 0xiphorus@xplptp://volumes/Data/PCIe-project/repos/tcfp\$ python3 tcfp.py parse samples/lenovo-p1-new-MX25L8005-nvm36-dp-usb.bin Vendor ID : 0x1548 PCI Device Name : JHL7540 Thunderbolt 3 Bridge [Titan Ridge 4C 2018] Model ID : 0x1514 NVM version : 36 (0x24) Vendor : Lenovo Device : IninkPaD P1 Security Level : SL3</pre>	<pre>b%xiphorus@xplptp://olumes/Data/PCIe-project/repos/tcfp\$ python3 tcfp.py patch lenovo-p1-new-MX25L8005-nvm36-dp-usb.bin Vendor ID : 0x15ea PCI Device Name : JHL7540 Thunderbolt 3 Bridge [Titan Ridge 4C 2018] Model ID : 0x1711 NWM version : 36 (0x24) Vendor : Lenovo Device : ThinkPad P1 Security Level : SL3 Image patched succesfully. 0xiphorus@xplptp://olumes/Data/PCIe-project/repos/tcfp\$ python3 tcfp.py parse lenovo-p1-new-MX25L8005-nvm36-dp-usb.bin Vendor ID : 0x15ea PCI Device Name : JHL7540 Thunderbolt 3 Bridge [Titan Ridge 4C 2018] Model ID : 0x15ea PCI Device Name : JHL7540 Thunderbolt 3 Bridge [Titan Ridge 4C 2018] Model ID : 0x1711 NWM version : 36 (0x24) Vendor : Lenovo Device : ThinkPad P1 Security Level : SL0 0xiphorus@xplptp://olumes/Data/PCIe-project/repos/tcfp\$</pre>
---	--



## **Thunderspy PoC Tools**

#### SPIblock

#### https://github.com/BjornRuytenberg/spiblock

Oxiphorus@xplptp:/Volumes/Data/PCIe-project/repos/spiblock\$ python3 spiblock.py -p Manufacturer ID: 0xC2 Device ID: 0x2017 Device: MACRONIX\_MX25L6405 Oxiphorus@xplptp://olumes/Data/PCIe-project/repos/spiblock\$ python3 spiblock.py -s Status Register : 0x40 Write Enable Latch WEL : Disabled Status Register Protect SRP0 : Disabled Block Protection BPx : Disabled Oxiphorus@xplptp:/Volumes/Data/PCIe-project/repos/spiblock\$ python3 spiblock.py -p Manufacturer ID: ØxEF Device ID: 0x4014 Device: WINBOND\_NEX\_W25080\_V 0xiphorus@xplptp://olumes/Data/PCIe-project/repos/spiblock\$ python3 spiblock.py -s Status Register : 0x0 Write Enable Latch WEL : Disabled Status Register Protect SRP0 : Disabled Block Protection BPx : Disabled Oxiphorus@xplptp:/Volumes/Data/PCIe-project/repos/spiblock\$ python3 spiblock.py -p root: WARNING: Enabling block protection for SPI device unsupported (flashrom status: 'TEST\_UNTESTED'). Manufacturer ID: 0x20 Device ID: 0x4014 Device: ST\_M45PE80 Oxiphorus@xplptp:/Volumes/Data/PCIe-project/repos/spiblock\$ python3 spiblock.py -s root: WARNING: Enabling block protection for SPI device unsupported (flashrom status: 'TEST\_UNTESTED'). Status Register : 0x0 Write Enable Latch WEL : Disabled Status Register Protect SRP0 : Disabled Block Protection BPx : Disabled @xiphorus@xplptp:/Volumes/Data/PCIe-project/repos/spiblock\$

xiphorus@xplptp:/Volumes/Data/PCIe-project/repos/spiblock\$ python3 spiblock.py -p Manufacturer ID: 0xEF Device ID: 0x4014 Device: WINBOND\_NEX\_W25Q80\_V Oxiphorus@xplptp:/Volumes/Data/PCIe-project/repos/spiblock\$ python3 spiblock.py -s Status Register : 0x0 Write Enable Latch WEL : Disabled Status Register Protect SRP0 : Disabled Block Protection BPx : Disabled Wxiphorus@xplptp:/Volumes/Data/PCIe-project/repos/spiblock\$ python3 spiblock.py -b 1 Succesfully enabled block protection. Woxiphorus@xplptp:/Volumes/Data/PCIe-project/repos/spiblock\$ python3 spiblock.py -s Status Register : 0x1c Write Enable Latch WEL : Disabled Status Register Protect SRP0 : Disabled Block Protection BPx : Enabled (3) Wiphorus@xplptp:/Volumes/Data/PCIe-project/repos/spiblock\$ python3 spiblock.py -w 1 Succesfully enabled WP pin control. Woxiphorus@xplptp:/Volumes/Data/PCIe-project/repos/spiblock\$ python3 spiblock.py -s Status Register : 0x9c Write Enable Latch WEL : Disabled Status Register Protect SRP0 : Enabled Block Protection BPx : Enabled (3) P0xiphorus@xplptp:/Volumes/Data/PCIe-project/repos/spiblock\$ python3 spiblock.py -w 0 Error: Device does not allow changing status registers. De-assert WP pin first. Woxiphorus@xplptp:/Volumes/Data/PCIe-project/repos/spiblock\$ python3 spiblock.py -b 0 root: WARNING: WP pin control enabled. Make sure to de-assert WP pin, otherwise this action will fail root: WARNING: If successful, this action will disable WP pin control. Error: Device does not allow changing status registers. Disable WP pin control (SRP) first. @xiphorus@xplptp:/Volumes/Data/PCIe-project/repos/spiblock\$



## **Thunderspy: Affected systems**

### • All Thunderbolt-equipped systems shipped between 2011-2020

- All PCs released between 2011-2018 fully vulnerable
- All Macs running Windows and Linux (Boot Camp) fully vulnerable
- Some systems providing Kernel DMA Protection, shipping since 2019, partially vulnerable: <u>https://thunderspy.io/#kernel-dma-protection</u>
- MacOS partially vulnerable: <u>https://thunderspy.io/#affected-apple-systems</u>

### • Spycheck

- Free and open-source tool to determine if your system is vulnerable: <u>https://thunderspy.io</u>
- Alternatively, follow manual verification steps on website



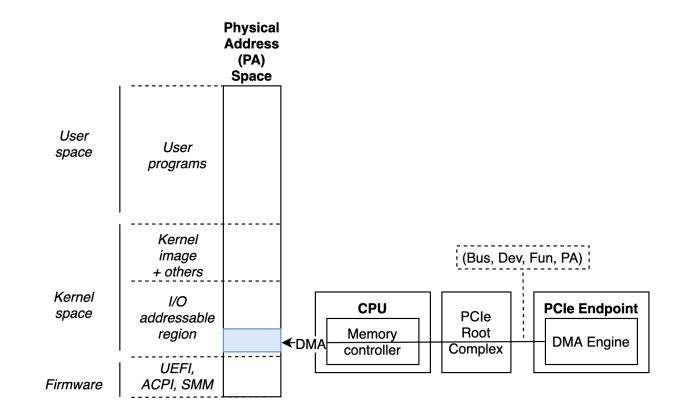
## **Thunderspy: Intel's response**

### **Kernel DMA Protection**

- Intel-suggested mitigation to Thunderspy
- Opt-in DMA remapping for Thunderbolt devices
- Requires Windows 10 >= 1803, Linux kernel >= 5.0

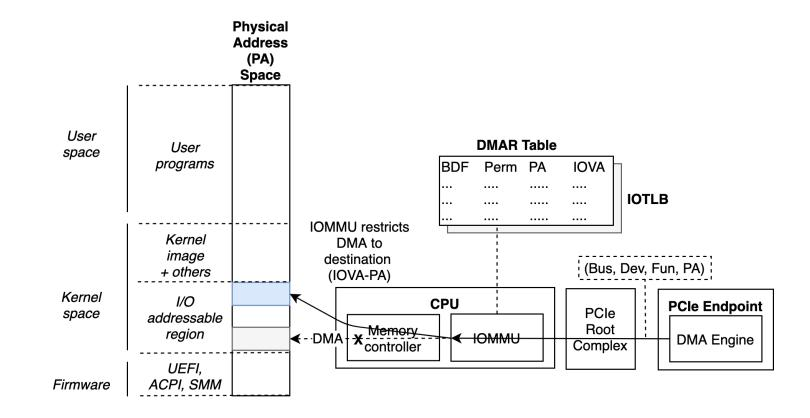


## **Device-to-Host DMA**





## **Device-to-Host DMA with IOMMU**





## **Thunderspy: Intel's response**

### **Kernel DMA Protection**

- Intel-suggested mitigation to Thunderspy
- Opt-in DMA remapping for Thunderbolt devices
- Requires Windows 10 >= 1803, Linux kernel >= 5.0

#### However,

- Partial mitigation only
  - Mitigates only vulnerabilities 4-6
  - Prevents impact via DMA, but remaining vulnerabilities 1-3 expose system to BadUSB-style attacks
- Requires IOMMU and UEFI (BIOS) support
- UEFI support exclusively available on some >= 2019 systems
- Not available on systems < 2019</li>



## **Thunderspy 2**

- All Thunderbolt-equipped systems released 2011-2018, and several >= 2019, remain unpatched against Thunderspy
- Starting with Haswell (2013), a lot of Intel consumer systems feature an IOMMU, thus technically capable of supporting DMA remapping
- Thunderspy 2: OS-agnostic ACPI table upgrade patch
  - Brings Kernel DMA Protection to roughly 6 years worth of systems
    - Includes Thunderbolt 2!
  - Experimental OS-agnostic UEFI extension
    - Works with Windows 10 1803+ and Linux kernel 5.0+
    - Note: ACPI patching could also be turned into attack, i.e. disabling Kernel DMA Protection on supported systems. Recommended to self-sign TS2 extension and use measured boot (next slide)
  - Protection level similar to officially supported systems at OS runtime
    - Does not protect against boot time attacks, but screenlocking + sleep mode are covered ③



# **Thunderspy 2: Mitigations on Linux**

- We are working with the Linux kernel hardware security team to develop kernel-level mitigations
  - Work around ACPI to enable Kernel DMA Protection on unsupported Thunderbolt systems
- Meanwhile, Linux users can use TS2 UEFI extension
  - Secure Boot: sign using your own keys
  - Combine with measured boot (e.g. TPM-enabled GRUB) for additional security



# Demo 2 – Kernel DMA Protection patched onto unsupported machine



## What's Next?

#### The future of Thunderbolt-based interconnects

- What issues currently remain unaddressed?
  - 1. Thunderspy vulnerabilities 1–3: No means to distinguish between forged and legitimate DROMs. Devices that look legitimate physically could still be malicious.
  - 2. Narrow scope of Kernel DMA Protection vs. Security Levels: Enables PCIe tunneling without user interaction. Does not protect against malicious devices that
    - spoof arbitrary PCI IDs to target vulnerable device drivers
    - spoof TLP source IDs to hijack transactions
- How may these issues affect USB 4 and Thunderbolt 4?
  - To mitigate Thunderspy, Thunderbolt 4 now requires Kernel DMA Protection as part of vendor product certification
  - Backwards compatibility likely means susceptibility to (1), while (2) remains unaddressed



## What's Next?

### The future of Thunderbolt-based interconnects

• What are potential avenues on mitigating these remaining issues?

#### • Thunderspy vulnerabilities 1–3:

Firmware embeds public key + digest; may allow to verify authenticity on host (driver, DXE) if Intel publishes digest scope

#### • Narrow scope of Kernel DMA Protection vs. Security Levels:

(1) Allow all DMA devices on boot. OS runtime: initially, "null-route" all new DMA devices using IOMMU. Require screen unlocking and explicit user authorization, then have IOMMU assign I/O memory range.

(2) Virtualization-based security (VBS) may help prevent kernel memory safety issues

(3) TB controller-assisted TLP source ID verification (similar to PCIe ACS)

#### • USB 4:

Implement UEFI toggle that controls Thunderbolt signaling (... and maintain state in UEFI only, please!)



## **Takeaway**

- Thunderspy: a new class of vulnerabilities breaking Thunderbolt security
  - No fix from Intel for vulnerable systems released in 2011-2020; Kernel DMA Protection available only on some >= 2019 systems
  - Check if your system is vulnerable use Spycheck or verify manually
  - Full vulnerability report: <a href="https://thunderspy.io">https://thunderspy.io</a>
- Thunderspy 2: experimental, OS-agnostic mitigation to Thunderspy
  - Brings Kernel DMA Protection to all vulnerable systems with IOMMU
- The future is PCI Express
  - Thunderbolt is a powerful external interconnect enabling high-bandwidth, lowlatency use cases previously not possible
  - USB 4 and Thunderbolt 4 upcoming, but adequate protection schemes remain absent (for now?)



## **Thank You**

**Questions?** 

## **Björn Ruytenberg**



https://bjornweb.nl